Science Together



GPC vs. SPE and subsequent determination of polycyclic aromatic hydrocarbons using GC/MS

Hagen Schlicke¹, Max von Delbrück¹, A.Bertin², S.Iacobellis², T.Bonato², S.Guidotti³. Kate Monks¹; applications@knauer.net ¹KNAUER Wissenschaftliche Geräte GmbH, Hegauer Weg 38, 14163 Berlin; www.knauer.net ²Laboratorio di ricerca S.E.S.A.,Italy, 3Labservice Analytica S.R.L, Italy

SUMMARY

Polycyclic aromatic hydrocarbons (PAHs) are of great importance as pollutants in the environment because of their persistence, their toxicity, and their ubiquitous spread. The AZURA® GPC Cleanup system automates work-intensive and time-consuming cleanup tasks based on gel permeation chromatography (GPC). The improved reproducibility and quality of the cleanup leads to a robust application for determination of PAHs using GC/MS analysis.

INTRODUCTION

Polycyclic aromatic hydrocarbons (PAHs) are ubiquitous environmental pollutants generated primarily during the incomplete combustion of organic materials. The removal of PAHs from the atmosphere by dry and wet deposition processes are strongly influenced by their gas/particle partitioning. Atmospheric deposition is a major source for PAHs in soil [1] which can be determined by various extraction and purification processes, subsequently detected by a GC/MS using the reference method UNI EN 15527. Our main purpose is to demonstrate that the purification of environmental matrix with high organic component using the gel permeation chromatography purification (AZURA GPC Cleanup, FS conditioned resins CHEX/DCM), compared to a SPE purification, allows are well-defined separation time of the analytes and it can provide narrow bands without their physical chemical interaction with the column, resulting in less chance of loss of analytes [2]. This differs from other separation techniques which depend upon chemical or physical interactions to separate analytes [3].



Additional Information

GPC vs. SPE and subsequent determination of polycyclic aromatic hydrocarbons using GC/MS

RESULTS

The comparison of analytical chromatograms obtained from GC-MS serve the evaluation of the baseline (Fig 1a). The overlays result obtained clearly confirm that the signal-to noise (S/N) and also the matrix effect of the sample is broadly reduced with

the GPC purification compared with the SPE purification (Fig 1b). The GPC purification procedure allows also an improvement for the identification of the third mass (Fig 2).

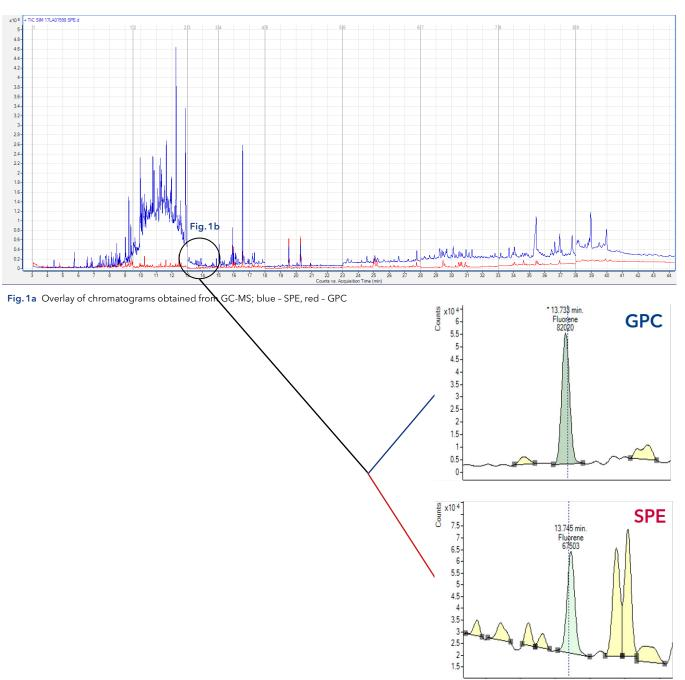
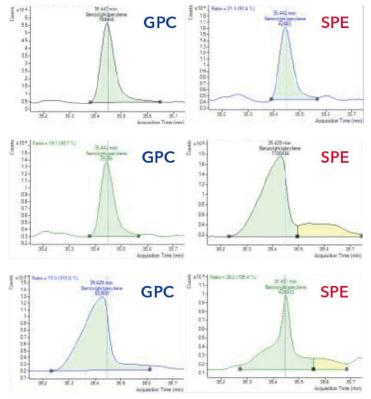


Fig. 1b Selected ion 166,1 (Fluorene)

Science Together





MATERIALS AND METHODS

For the purification procedure a mud sludge sample (20 g) of civil waste was used. The analysis is based on UNI EN 15527: 2008 Determination of polycyclic aromatic hydrocarbons (PAH) in waste by gas chromatography with mass spectrometric detection (GC /MS). Extraction technique information: Soxhlet extraction (BUCHI B-811 system:100 extraction cycles with Acetone/Hexane - 1/1 v/v). Cleanup information: AZURA GPC Cleanup system; GPC column: 450 mm x 10 mm Phase: Biobeads SX3 - 10g; Mobile Phase: CEX/DCM - 70/30 (v/v); Flow rate: 1 mL/min Injected volume: 1 mL (concentrated sample corresponding to 4 g of sample). After Cleanup the sample volume has been reduced to 1 mL by evaporation. The extract is concentrated to minimum volume and diluted to 5 mL with GPC mobile phase. For the analysis a GC-MS single quadrupole 5975C (Agilent) was used and a volume of 1 μ L was injected.

Fig. 2 Identification of the third mass

CONCLUSION

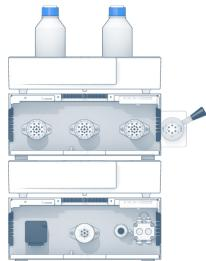
The GPC cleanup procedure of mud sludge samples prior analysis of PAHs with GC/MS technique is a good alternative to SPE purification steps. Advantages like better S/N ratios and third mass identification are obvious. The automatization of the GPC Cleanup using AZURA GPC Cleanup system yields high efficiency of the application.

REFERENCES

[1] Hussein I. Abdel-Shafy, Mona S.M. Mansour. Egyptian Journal of Petroleum (2015)

[2] A. Bertin, S.Iacobellis, T.Bonato, Laboratorio di ricerca S.E.S.A., S.Guidotti, Labservice Analytica S.R.L

[3] Skoog, D.A. Principles of Instrumental Analysis, 6° ed.; Thompson Brooks/Cole: Belmont, California, 2006 , Chapter 28.





ADDITIONAL MATERIALS AND METHODS

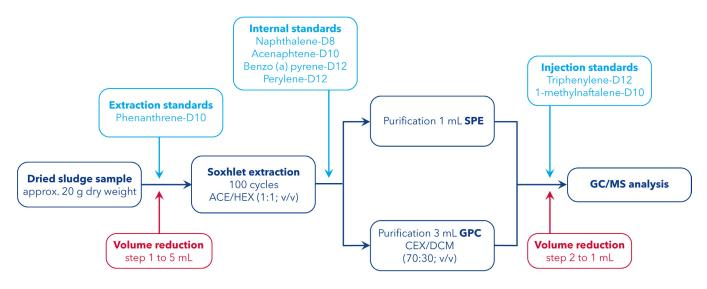


Fig. A1 Scheme of analytical method

Tab. A1 System configuration

Instrument	Description	Article No.
Pump & detector	AZURA Assistant ASM 2.1L	AYCAEABM
Loops & fractionation	AZURA Assistant ASM 2.1L	AYGAGAGA
Eluent tray	AZURA Eluent tray E 2.1L	AZC00
Tubing guide	AZURA GPC tubing guide 1 ml	A5329-2
Flow cell	Semi-preparative UV Flow Cell	A4042
Injection valve	AZURA V 2.1S valve	AVI26BC
Mounting bracket	Mounting bracket AZURA L	A9853
Software	Mobile Control Chrom with tablet	<u>A9608</u>



AZURA® GPC Cleanup system with Mobile Control

RELATED KNAUER APPLICATIONS

VFD0153 - GPC Cleanup of olive oil samples

VFD0146 - Sensitive online SPE determination of bisphenol A in water samples

VFD0152 - Determination of aflatoxin M1 in milk